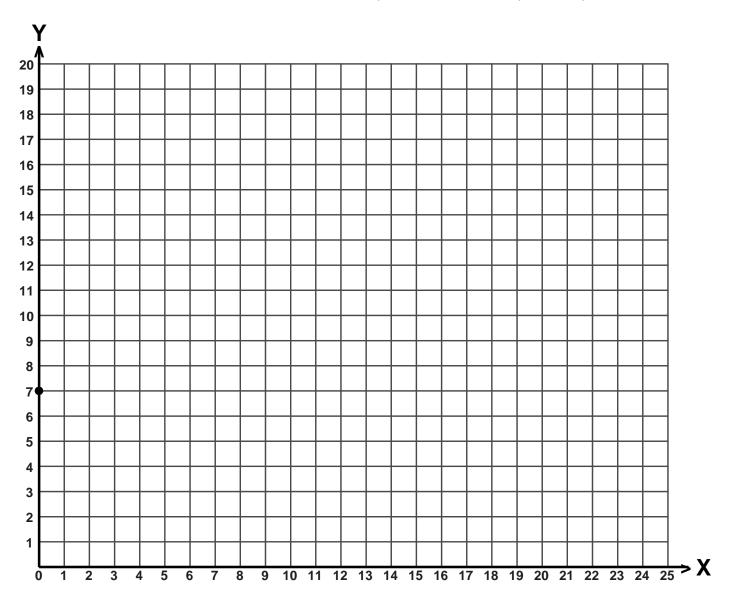
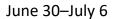


Mystery Picture Graph

Instructions: Find the mystery picture below by plotting and connecting the points of each line on the coordinate graph. Connect all the points in Line 1, stop, pick up your pencil, and then connect all the points in Line 2, and so on for the rest of the lines. The dot for the first (X,Y) coordinate pair on Line 1 has been placed for you.



Line 1	(0, 7)	(14, 0)	(19, 8)	(19, 9)	(21, 9)	(21, 16)	(9, 16)	(6, 17)	(4, 15)	(0, 7)	Line 2	(4, 15)
(5, 13)	(16, 8)	(19, 8)	Line 3	(1, 9)	(5, 13)	Line 4	(16, 8)	(15, 2)	Line 5	(9, 16)	(6, 16)	(6, 13)
Line 6	(14, 9)	(19, 9)	Line 7	(7, 12)	(7, 13)	(8, 14)	(9, 14)	(10, 13)	(10, 12)	(9, 11)	Line 8	(19, 15)
(19, 10)	Line 9	(18, 15)	(18, 10)	Line 10	(17, 15)	(17, 10)	Line 11	(16, 15)	(16, 10)	Line 12	(15, 15)	(15, 10)
Line 13	(14, 15)	(14, 10)	Line 14	(13, 15)	(13, 10)	Line 15	(12, 10)	(12, 11)	(11, 12)	(10, 12)	Line 16	(7, 15)
(7, 13)	Line 17	(8, 15)	(8, 14)	Line 18	(9, 15)	(9, 14)	Line 19	(10, 15)	(10, 13)	Line 20	(11, 15)	(11, 12)
Line 21	(12, 15)	(12, 11)										
Draw ci	Draw circles or big dots on the following points: (20, 15) (20, 14) (20, 13) (20, 11) (20, 10)											



Doctrine and Covenants 71–75

"No Weapon That Is Formed against You Shall Prosper"

Wacky Word Trails

Instructions: Start with the circled letter, use the clues to find and mark the trail of letters of all the connected bolded words from the scripture through the maze to the last letter. The path can wander up, down, left, and right at any point, even in the middle of the word.

Doctrine and Covenants 71:9-11

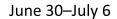
Verily, thus saith the Lord unto you—there is no weapon that is formed against you shall prosper; And if any man lift his voice against you he shall be confounded in mine own due time. Wherefore, keep my commandments; they are true and faithful.

\mathbf{E}	O	W	Y	Q	P	Y	D	M	A	N	D	G	O	E
N	I	N	N	F	O	U	E	\mathbf{W}	В	\mathbf{E}	U	A	\mathbf{M}	D
			$\overline{}$					\mathbf{Z}						
\mathbf{S}	A	G($\left(A\right)$	Q	X	Y	R	J	V	\mathbf{E}	E	P	P	\mathbf{S}
N	Ι	T	В	P	\mathbf{C}	D	V	В	Н	\mathbf{M}	V	Ι	\mathbf{E}	O
O	Q	O	A	Q	V	F	D	\mathbf{R}	O	\mathbf{F}	A	L	\mathbf{R}	T
J	Η	\mathbf{C}	T	Q	\mathbf{G}	O	Y	Η	L	\mathbf{E}	\mathbf{C}	O	\mathbf{F}	R
X	\mathbf{C}	O	F	Ι	L	U	P	T	Ι	A	S	R	\mathbf{E}	U
I	O	\mathbf{M}	U	V	X	R	\mathbf{L}	A	A	O	N	\mathbf{M}	V	O
\mathbf{Z}	Т	M	A	N	A	Ι	Q	D	L	P	L	\mathbf{E}	D	I
N	Ρ	G	D	D	\mathbf{M}	E	\mathbf{M}	\mathbf{E}	U	A	E	W	\mathbf{E}	\mathbf{C}
Η	R	Η	\mathbf{M}	E	V	N	X	Q	Z	J	K	\mathbf{F}	Ι	T
A	A	T	Ι	R	\mathbf{S}	T	U	\mathbf{R}	J	\mathbf{E}	U	\mathbf{E}	\mathbf{M}	T
\mathbf{E}	\mathbf{F}	Η	L	Y	\mathbf{F}	T	Η	K	A	\mathbf{G}	A	Ι	N	S
В	Q	M	U	T	A	Ι	F	U	L	P	Ι	V	\mathbf{M}	V

Handwriting Practice

Practice your handwriting by tracing the sentence below. Then use the blank lines to write the sentence on your own.

el car	v qinse	may	Cest	ellort.	to
412 - 1	· · · · · · · · · · · · · · · · · · ·				
	<u> </u>				



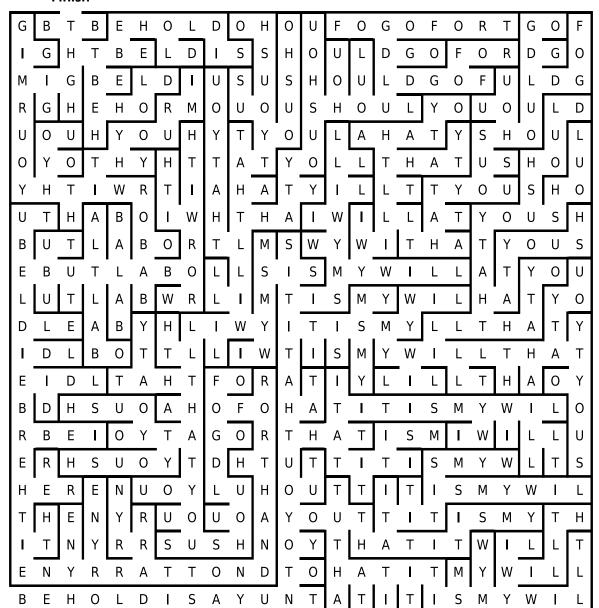
Doctrine and Covenants 71–75

"No Weapon That Is Formed against You Shall Prosper"

Instructions: Connect all of the letters in the maze and then write the phrase in the blanks below. Don't be tricked by letters that take you into a dead end! There is only one path through the maze.

Doctrine and Covenants 75:3

Finish




Start

June 30-July 6

Doctrine and Covenants 71–75

"No Weapon That Is Formed against You Shall Prosper"



Secret Code

Instructions: The secret message is written in symbols. In the code key you can find what each symbol means. Write the letter above the symbol and you can read the secret message.

